

Creating A Leading North American Pure-Play Healthy Hydration Company

June 17, 2024

Cautionary Statements

Cautionary Note Regarding Forward-Looking Information

This presentation contains forward-looking statements and forward-looking information within the meaning of applicable U.S. and Canadian securities legislation, including Section 27A of the Securities Act of 1933 and Section 21E of the Securities Exchange Act of 1934 conveying management's expectations as to the future, including with respect to any synergies to be achieved as a result of the transactions described herein, based on plans, estimates and projections at the time of such statements. Forward-looking statements is could cause actual results to differ materially from those contained in any such forward-looking statements. You can identify forward-looking statements words such as "may," "will, "could," "sopect," "aim," "anticipate," "believe," "estimate," "intend," plan," "predict," "project," "seek," "potential," coupt at interial synch forward-looking statements contained in this presentation include, but are not limited to, statements regarding the estimated or anticipated future results of the combined company following the Transaction, the anticipated herein, or at all, the expected therein, or at all, the expected therein, or a all, the expected timing of completion of the Transaction, receipt of regulatory, could avend and other statements that are not bisorical facts. The forward-looking statements are based on Primo Water and BlueTriton's current expectations, plans and estimates. Primo Water and BlueTriton's current expectations, plans and estimates. Primo Water and BlueTriton beive to be accurate.

Factors that could cause actual results to differ materially from those described in this presentation include, among others: (i) the ability of the parties to successfully complete the Transaction on anticipated terms and timing, including obtaining required shareholder and regulatory approvals and the satisfaction of other conditions to the completion of the Transaction, (ii) risks relating to the integration of Primo Water and BlueTriton's operations, products and employees into the combined company and the possibility that the anticipated synergies and other benefits of the Transaction will not be realized within the expected timeframe, (iii) risks relating to the businesses of Primo Water and BlueTriton and the industries in which they operate and the combined company will operate following the Transaction, (iv) potential adverse reactions or changes to business relationships resulting from the announcement or completion of the Transaction, (v) risks related to disruption of management's time from ongoing business operations due to the Transaction, (vi) the risk of any litigation relating to the transaction, and (vii) the risk that the Transaction and its announcement could have an adverse effect on the ability of Primo Water and BlueTriton to retain and hire key personnel.

The foregoing list of factors is not exhaustive. Readers are cautioned not to place undue reliance on any forward-looking statements, which speak only as of the date hereof. Primo Water and BlueTriton do not undertake to update or revise any of these statements considering new information or future events, except as expressly required by applicable law.

Financial Data and Non-GAAP Measures

Any combined financial information included in this presentation is for illustrative purposes only and does not purport to be in compliance with Article 11 of Regulation S-X of the rules and regulations of the U.S. Securities and Exchange Commission (the "SEC"), and does not purport to project the combined company's financial results or results of operations for any future period. Rather, such information is a simple summation of the financial results of Primo Water and BlueTriton. Such results may not be comparable and pro forma information under Article 11 may be materially different.

This presentation contains certain non-GAAP financial measures and ratios, including Adjusted EBITDA, Adjusted Free Cash Flow and Net Debt/Adjusted EBITDA, which are not recognized by U.S. generally accepted accounting practices ("GAAP") and do not a standardized meaning under GAAP. Management of Primo Water and BlueTriton use Adjusted EBITDA, Adjusted EBITDA to separate the impact of certain items from the underlying business. Because each of Primo Water and BlueTriton use these adjusted financial results in the management of its business, each management believes this supplemental information is useful to investors for their independent evaluation and understanding of such company's underlying business performance of its management.

Additionally, the reporting of net cash provided by (used in) operating activities from continuing operations determined in accordance with GAAP is supplemented by excluding certain items identified on Exhibit A hereto to present Adjusted Free Cash Flow, which Primo Water and BlueTriton management believes provides useful information to investors in assessing each company's performance, comparing its performance to the performance of its peers and assessing each company's ability to service debt and finance strategic opportunities, which include investing in the company's business, making strategic acquisitions, paying dividends, and strengthening the balance sheet.

With respect to the expectations of future performance, reconciliations of target net leverage ratios and normalized capital expenditure rates are not available, as the Company is unable to quantify certain amounts to the degree of precision that would be required in the relevant GAAP measures without unreasonable effort. These items include restructuring costs and debt extinguishment costs and other items and the income tax effects of these items and/or other income tax-related events.

The non-GAAP financial measures described above are in addition to, and not meant to be considered superior to, or a substitute for, Primo Water or BlueTriton's financial statements prepared in accordance with GAAP. In addition, the non-GAAP financial measures and ratios included in this presentation reflect management's judgment of particular items, and may be different from, and therefore may not be comparable to, similarly titled measures reported by other companies.

All amounts in this presentation are expressed in U.S. dollars unless otherwise indicated.

Market and Industry Data

This presentation makes statements regarding the market and industry in which Primo Water and BlueTriton operate, including the size of such market, the anticipated growth of such market and the position of the combined company in, and share of, such market. Primo Water, BlueTriton and their respective affiliates, directors, officers, advisors and employees have not verified any of the market and industry data and statements, and neither Primo Water, BlueTriton, nor any of their respective affiliates can guarantee the accuracy or completeness of this information. You are cautioned not to give undue weight to such information.

Non-Solicitation

This communication is not intended to, and does not, constitute a proxy statement or solicitation of a proxy, consent, vote or authorization with respect to any securities or in respect of the Transaction and shall not constitute an offer to sell or exchange, or a solicitation of an offer to buy or exchange any securities, nor shall there be any sale of any such securities in any state or jurisdiction in which such offer, solicitation or sale would be unlawful prior to registration or qualification under the securities laws of such state or jurisdiction. No offer of securities shall be made except by means of a prospectus meeting the requirements of Section 10 of the Securities laws or an exemption therefrom. In Canada, no offering of securities shall be made except by means of a prospectus in accordance with the requirements of applicable Canadian securities laws or an exemption thereform.

Additional Information and Where to Find It

In connection with the Transaction, Primo Water will file a management information circular and proxy statement on Schedule 14A containing important information about the Transaction and related matters. Additionally, Primo Water will file other relevant materials in connection with the Transaction with applicable securities regulatory authorities. Investors and security holders of Primo Water are urged to carefully read the entire management information circular and proxy statement (including any amendments to such documents) when such documents will be contain important information about the Transaction. The Primo Water management information about the Transaction and the parties to the transaction. The Primo Water management information about the Transaction and the parties to the transaction. The Primo Water management information about the Transaction and the parties to the transaction. The Primo Water management information about the Transaction and the parties to the transaction. The Primo Water management information about the Transaction and the parties to the transaction. The Primo Water management information about the Transaction and the parties to the transaction. The Primo Water and SEDAR+ profile of Primo Water. Investors and security holders of Primo Water will be able to obtain a free copy of the management information circular and proxy statement, as well as other relevant filings containing information about Primo Water and the Transaction, including materials that will be incorporated by reference into the management information circular and proxy statement, without charge, at the SEC website (www.sec.gov), the SEDAR+ websit

Participants In Solicitation

Primo Water and BlueTriton and their respective directors, executive officers and other members of management and certain employees may be deemed to be participants in the solicitation of proxies from Primo Water shareholders in connection with the Transaction. Information regarding Primo Water's directors and their ownership of Primo Water securities is set forth in Primo Water's filings with the SEC, including its Definitive Proxy Statement on Schedule 14A that was filed with the SEC on March 28, 2024 under the heading "Security of Directors and Management". To the extent such person's ownership of Primo Water's securities has changed since the filing of such proxy statement, such changes have been or will be reflected on Statements of Changes in Beneficial Ownership on Form 4 filed with the SEC. Information regarding the persons who may, under SEC rules, be deemed participants in the solicitation of proxies to Primo Water shareholders in connection will be set forth in the Primo Water management information circular and proxy statement for the Transaction, by security holdings or otherwise, will be contained in such management information circular and proxy statement of the Transaction. Dopies of these documents may be obtained, free of charge, from the SEC or Primo Water ras described in the preceding and proxy statement information circular and proxy statement and a certain and be contained in such management information circular and proxy statement and a certain the solicitation of their direct and indirect interests in the Transaction, by security holdings or otherwise, will be contained in such management information circular and proxy statement and certain and be filed with the SEC in connection with the Transaction. Copies of these documents may be obtained, free of charge, from the SEC or Primo Water ras described in the preceding participants.

Website: www.primowatercorp.com




Introducing Our Chairman and Management Team

Today's Speakers









David Hass CFO







Agenda

D

2

Introducing NewCo

5

9

Transaction Overview

Strategic Rationale

3

4

Q&A

16

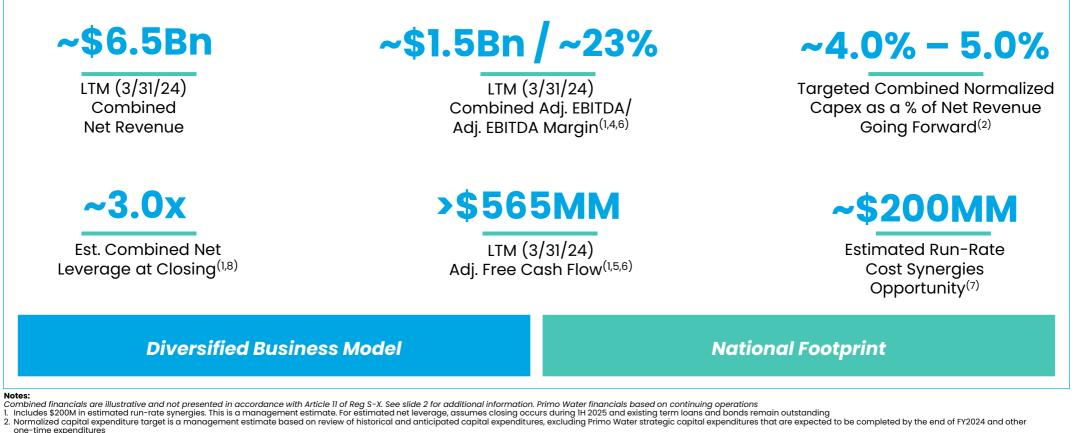
31





1 Introducing NewCo

Introducing NewCo: A Leading North American Pure-Play Healthy Hydration Company



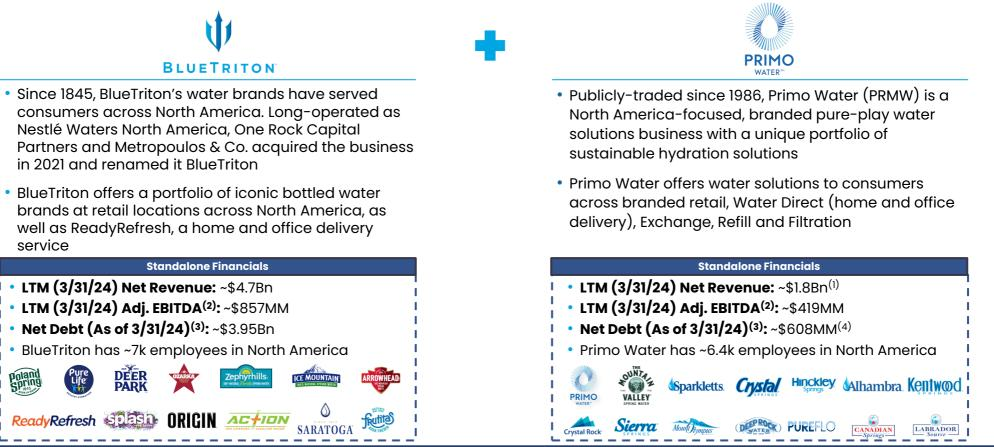
- 3. Excludes Primo Water strategic capex that is expected to be completed at the end of FY2024. This is a management estimate
- 4. Adj. EBITDA is defined as EBITDA adjusted for one-time and non-cash items including, but not limited to, acquisition and integration costs, share-based compensation costs, COVID-19 costs, impairment charges, foreign exchange and other losses, net, loss on disposal of property, plant and equipment, net, loss on exitinguishment of long-term debt, (gain) loss on sale of business, (gain) loss on sale of property, and other adjustments, net. This is a non-GAAP financial measure. See "Financial Data and Non-GAAP disposal of this presentation for additional information and reconciliations. Adj. EBITDA Margin is defined as Adj. EBITDA divided by Net Revenue

5. Adj. Free Cash Flow is defined as net cash provided by operating activities less Capex adjusted for one-off items such as acquisition and integration cash costs, cash taxes on property sales, and tariff refunds, etc. This is a non-GAAP financial measure. See "Financial Data and Non-GAAP Measures" section on slide 2 and Exhibit A of this presentation for additional information and reconciliations

- 6. Includes \$20MM run-rate benefit in business optimization savings for Primo Water in the LTM 3/31/24 period
- 7. There will be one-time costs associated in the capture of the \$200MM synergies opportunity, estimated to be approximately \$115MM
- 8. Includes \$200MM in proceeds from Assets Held For Sale divestiture. This includes the sale of Aimia, which closed on June 7, 2024, and resulted in ~\$91MM in net cash proceeds



Combination of BlueTriton and Primo Water, Longstanding North American Pure-Play Healthy Hydration Businesses



The combination of BlueTriton and Primo Water provides customers with an extensive offering of healthy hydration solutions

Notes:

1. Represents LTM (3/31/24) Net Revenue from Continuing Operations

2. Includes \$20MM run-rate benefit in business optimization savings for Primo Water in LTM 3/31/24 period. This is a non-GAAP financial measure. See "Financial Data and Non-GAAP Measures" section on slide 2 and Exhibit A of this presentation for additional information and reconciliations. Adj. EBITDA is a non-GAAP financial Data and Non-GAAP Measures" section on slide 2 and Exhibit A of this presentation for additional information and reconciliations.

3. Net debt is defined as total debt less cash and equivalents

4. Assumes ~\$200MM in estimated net proceeds from assets-held-for-sale. Sale of Aimia transaction, which closed on June 7, 2024, resulted in ~\$91MM in net cash proceeds. Assumes 3.875% euro-denominated senior notes due 2028 at 1.135 (USD/Euro). This is a non-GAAP financial measure. See "Financial Data and Non-GAAP Measures" section on slide 2 of this presentation and Exhibit A for additional information and reconciliations



Combination Highlights



Creates a Leading National Platform

Combines two complementary businesses across channels, formats, geographies and usage occasions



Large & Growing Water Category With Attractive Long-Term Consumer Trends Consumers are increasingly focused on health and wellness, widening the share of the overall beverage consumption



Portfolio of Iconic Brands Across North America Provides a relatively stable and attractive market backdrop with limited FX exposure



Shareholder Value Proposition Supported by Attractive Financial Profile Powerful combination of durable revenue growth, strong free cash flow and shareholder returns



Targeting Deleveraging

Estimated ~3.0x net leverage at closing⁽¹⁾ and targeting 2-2.5x net leverage within the medium-term post-closing



~\$200MM Estimated Run-Rate Cost Synergies Opportunity

Opportunity for attractive savings, margin enhancement, accelerated free cash flow growth and capital efficiencies



Targeted Sustainability Efforts in the Beverage Category

Shared goals in stewardship, community engagement and energy efficiency

Notes:
1. Includes \$200MM in proceeds from Assets Held For Sale divestiture. This includes the sale of Aimia, which closed on June 7, 2024, and resulted in ~\$91MM in net cash proceeds







Transaction Overview

Transaction Overview (1/3)

Structure / Consideration	 BlueTriton and Primo Water have agreed to merge to create a leading North American pure-play healthy hydration company Transaction is structured as an all-stock merger of equals Upon closing, Primo Water's current shareholders and holders of incentive equity will own 43% of fully diluted shares of NewCo and BlueTriton's current shareholders will own 57% of the fully diluted shares of NewCo ⁽¹⁾ Primo Water intends to pay a pre-closing special dividend to current shareholders of ~\$0.82/share⁽²⁾
Capitalization	 Transaction structured to allow NewCo to keep both Primo Water and BlueTriton's bonds and term loans in place Estimated combined net leverage of ~3.0x at closing^(3,4) Targeting deleveraging to combined Net Debt / Adj. EBITDA of 2.0x-2.5x⁽³⁾ within the medium-term post-closing
Dividend	 NewCo currently anticipates maintaining Primo Water's current \$0.36/share annual dividend Long-term dividend policy to be determined and communicated post-closing
Timing / Approvals	 Approvals include: Primo Water's shareholder approval and satisfaction of regulatory approval Transaction expected to close in 1H 2025, subject to shareholder approval, regulatory approval and customary closing conditions

PRIMO

BLUETRITON

Notes:

Combined financials are illustrative and not presented in accordance with Article 11 of Reg S-X. See slide 2 for additional information

To the extent necessary to not result in a "change of control" under certain existing debt instruments, the portion of shares of NewCo in excess of 49% that are held by any individual or group of former BlueTriton shareholders would be in the form of nonvoting stock of NewCo

^{2.} Represents up to \$133MM total special dividend. Special dividend per share calculated using fully diluted shares outstanding as of June 14, 2024. Exact treatment to be determined

^{3.} Includes \$200MM in estimated run-rate synergies. This is a management estimate. For estimated net leverage, assumes closing occurs during 1H 2025 and existing term loans and bonds remain outstanding. Adj. EBITDA is a non-GAAP financial measure. See "Financial Data and Non-GAAP Measures" section on slide 2 and Exhibit A of this presentation for additional information and reconciliations

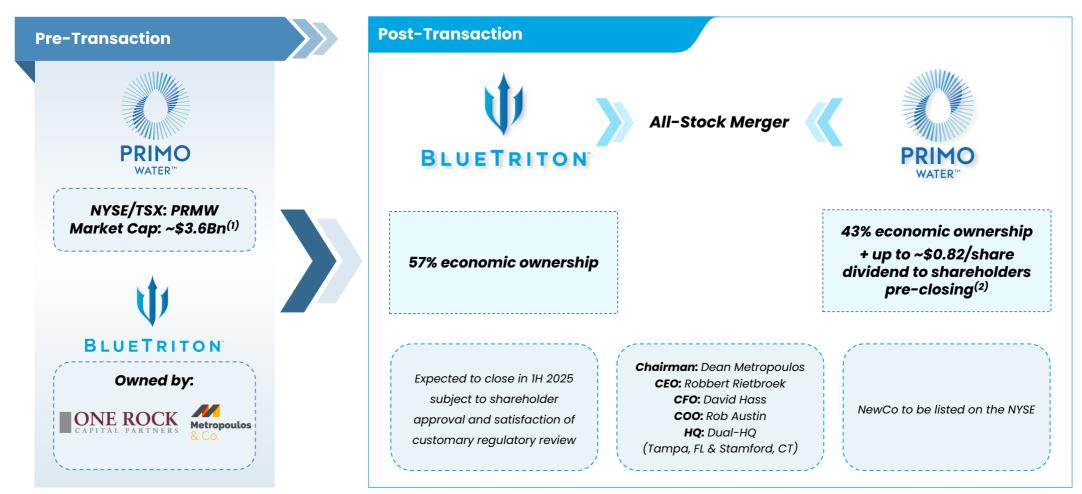
^{4.} Includes \$200MM in proceeds from Assets Held For Sale divestiture. This includes the sale of Aimia, which closed on June 7, 2024, and resulted in ~\$91MM in net cash proceeds

Transaction Overview (2/3)

Management Team & Headquarters	 Robbert Rietbroek, CEO of Primo Water, will be the CEO of NewCo David Hass, CFO of Primo Water, will be the CFO of NewCo Rob Austin, COO of BlueTriton, will be the COO of NewCo NewCo expects to maintain dual-headquarters, continuing to operate in Tampa, FL & Stamford, CT NewCo will draw on the leadership teams of both companies, who will continue running their respective businesses until closing
Board of Directors	 Dean Metropoulos to become the Non-Executive Chairman of the Board of NewCo Total Board size expected to increase to 15 members: 7 Directors initially appointed by BlueTriton 7 Directors initially appointed by Primo Water 1 Director to be mutually agreed



Transaction Overview (3/3)



Notes:

As of June 14, 2024. Diluted shares calculated using the treasury stock method Represents up to \$133MM total special dividend. Special dividend per share calculated using fully diluted shares outstanding as of June 14, 2024. Exact treatment to be determined



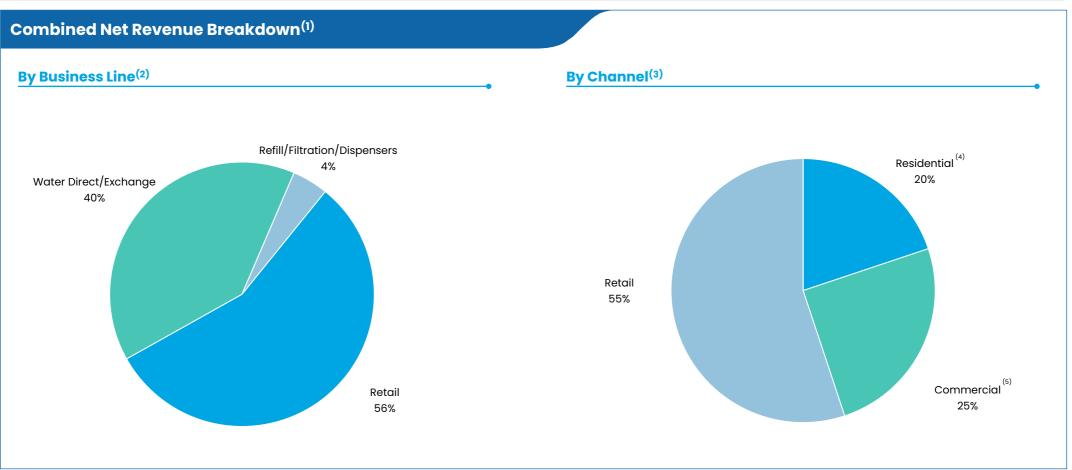
Scaled Portfolio of Iconic Brands...



Note: Selected brands referenced



...With a Diversified Offering Across Products, Geographies and Channels...

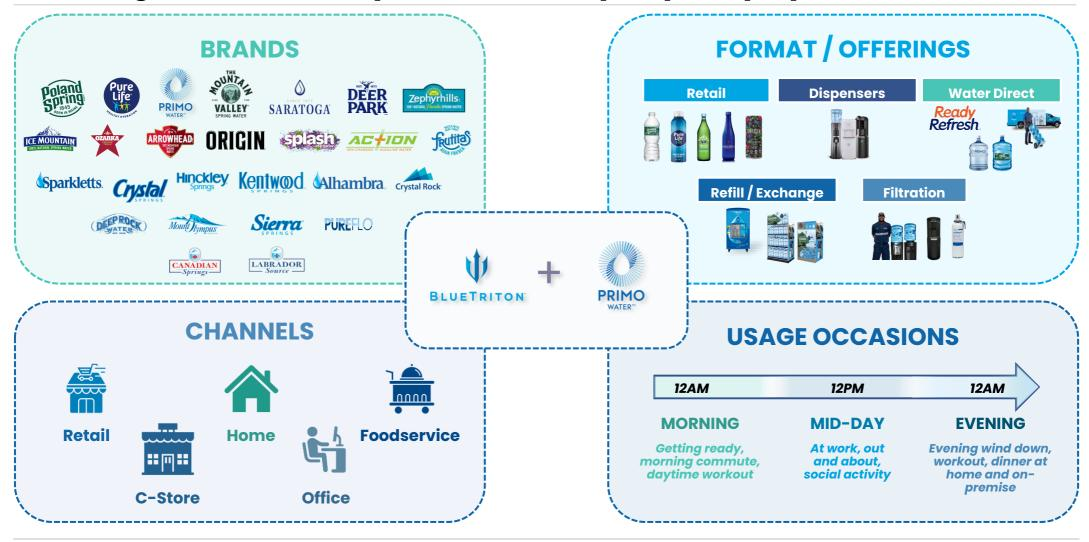


Notes:

- 1. Represents 2023A. Combined financials are illustrative and not presented in accordance with Article 11 of Reg S-X. See slide 2 for additional information
- Retail business line includes BlueTriton Total Retail and Mountain Valley Retail; Water Direct/Exchange includes Primo Water Direct/Exchange/OCS and BlueTriton ReadyRefresh; Refill/Filtration/Dispensers includes Primo Water Refill/Filtration/Dispensers
 Retail includes BlueTriton Retail, Mountain Valley and Primo Water Dispensers; Residential includes ReadyRefresh residential, Primo Water Exchange, Water Refill and 32% of Water Direct/Exchange; Commercial includes ReadyRefresh Commercial, DSD,
- Amazon, Distributors and Other, Primo Water Direct/Exchange (68%), Water Filtration and OCS
- 4. Includes Water Direct/Exchange, Refill and Filtration to residential customers
- 5. Includes Water Direct/Exchange and Filtration to commercial customers



...Serving Customers Anywhere and Anyway They Hydrate



PRIMO

BLUETRITON







Compelling Strategic Rationale

U BLUETRITON +

PRIMC

Large and Growing Category with Attractive Long-Term Consumer Trends

2 Portfolio of Iconic Brands with Leadership Position Across Channels

3 Focused Sustainability Efforts in the Industry

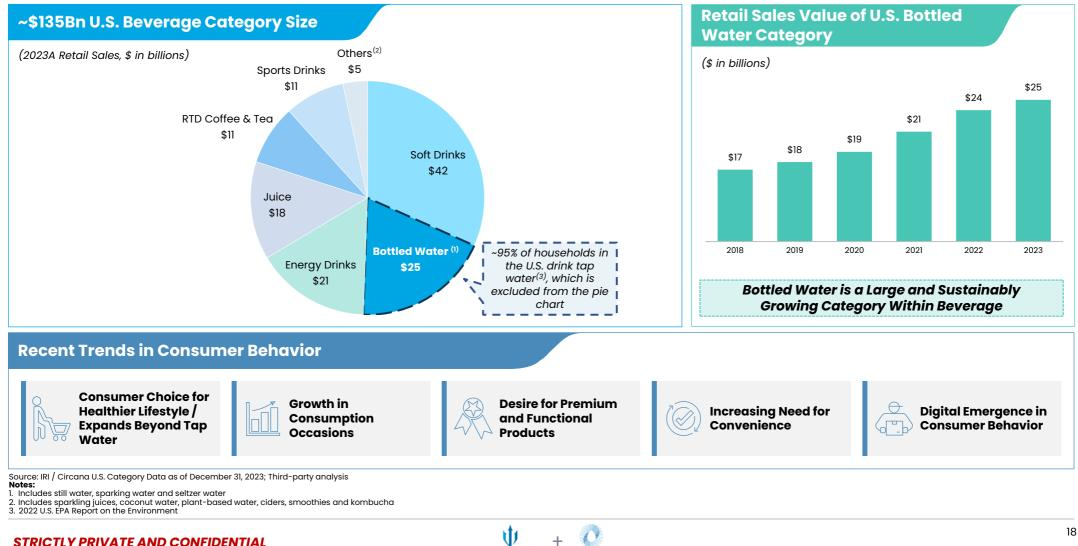
Diversified, Scaled Hydration Offering with National Footprint

5 Powerful Financial Profile with Meaningful Growth Prospects

6 Meaningful Synergies and Value Creation Opportunities



Bottled Water is One of the Largest Components of the ~\$135Bn U.S. 1 **Beverage Category**



PRIMO

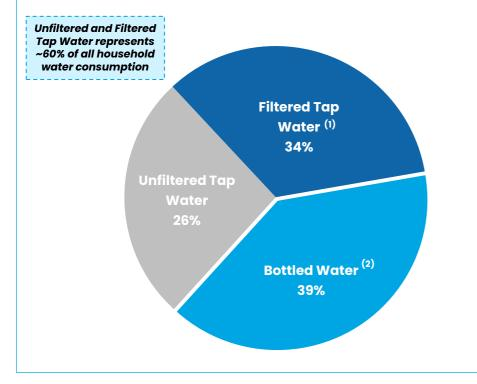
BLUETRITON

Water Category is Large and Diversified Across Formats

U.S. Water Consumption Fragmented by Consumer Choice

(Drinking Water by Market Type, consumption in billions of gallons)

~38Bn Gallons Across All Water Categories



Representative Products Across Formats:



- ~38Bn gallon, highly fragmented water category
- Unfiltered and filtered tap water account for over 60% of the water consumed
- Individual water consumption has been on the rise; water continues to gain 'share of stomach'
- · Consumers care most about taste, safety and convenience

Source: Third-party analysis

Notes:

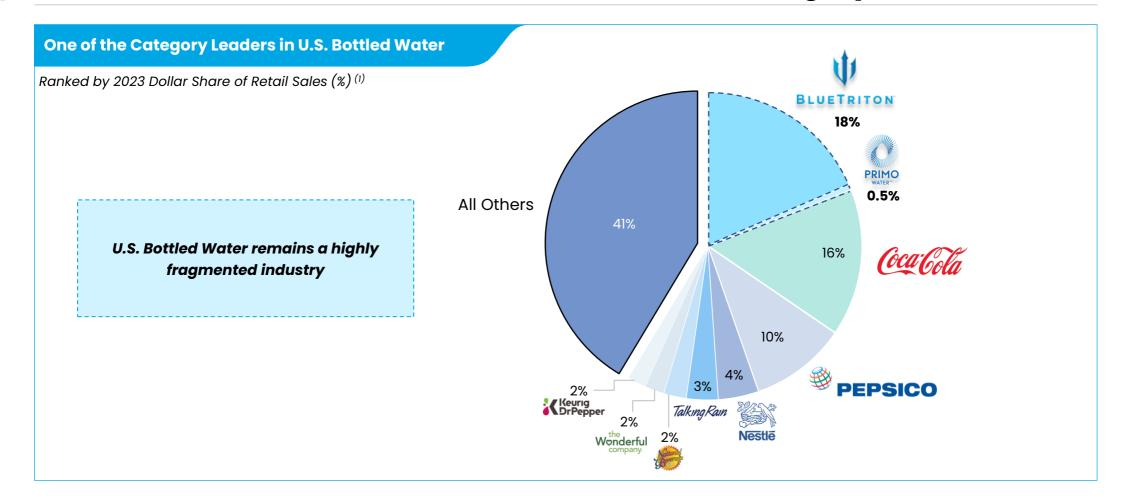
1. Includes Point of Use Stand-Alone, Point of Use Installed and Point of Entry

2. Includes Single Serve PET, Delivery/HOD, Retail-Exchange, Self-Service/Refill, 1-2.5G, Sparking and Other





Combined Portfolio of Iconic Brands is a Retail Category Leader

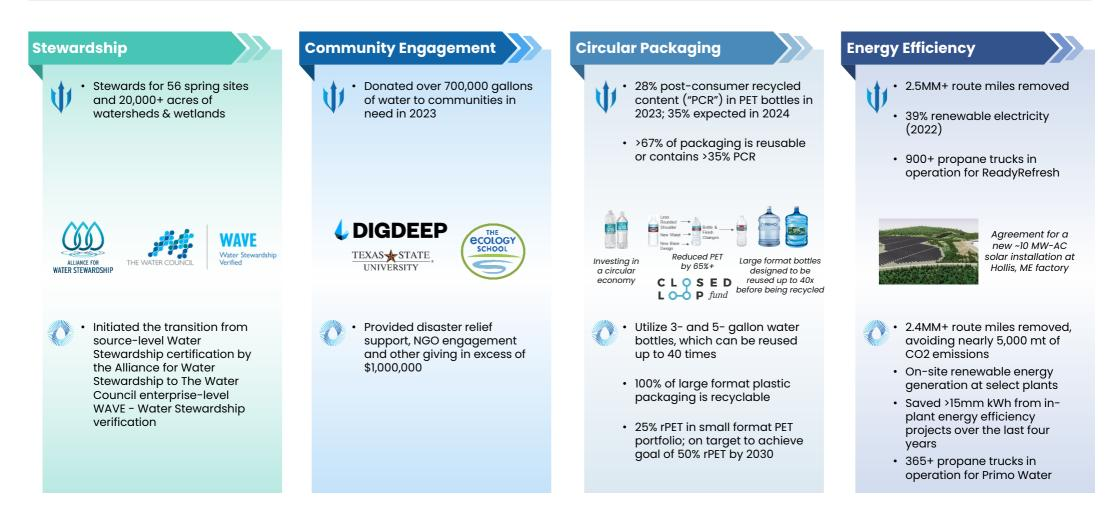


Source: IRI / Circana U.S. Category Data as of December 31, 2023

Notes: 1. Represents percentage of the entire U.S. bottled water category (~\$25Bn in 2023)

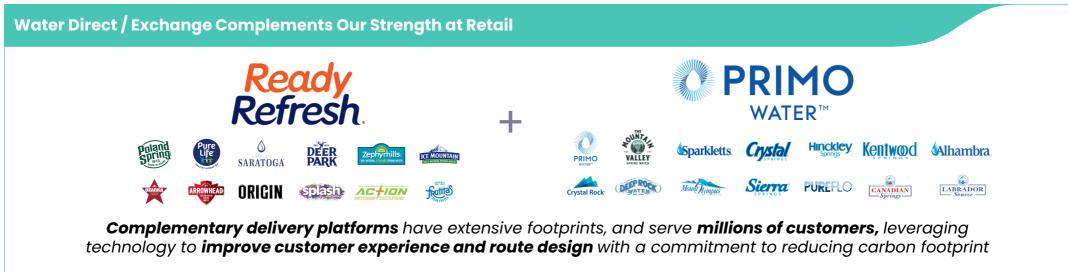


3 Focused Sustainability Efforts in the Industry





The Convenience and Strength of Our Combined Delivery Platform Complements Our Strength at Retail







Providing Customers Hydration at Home, in the Office and On-the-Go 4



PRIMO

BLUETRITON

Oiversified Offering Across Products, Formats and Channels Designed to Serve All Consumer Usage Occasions





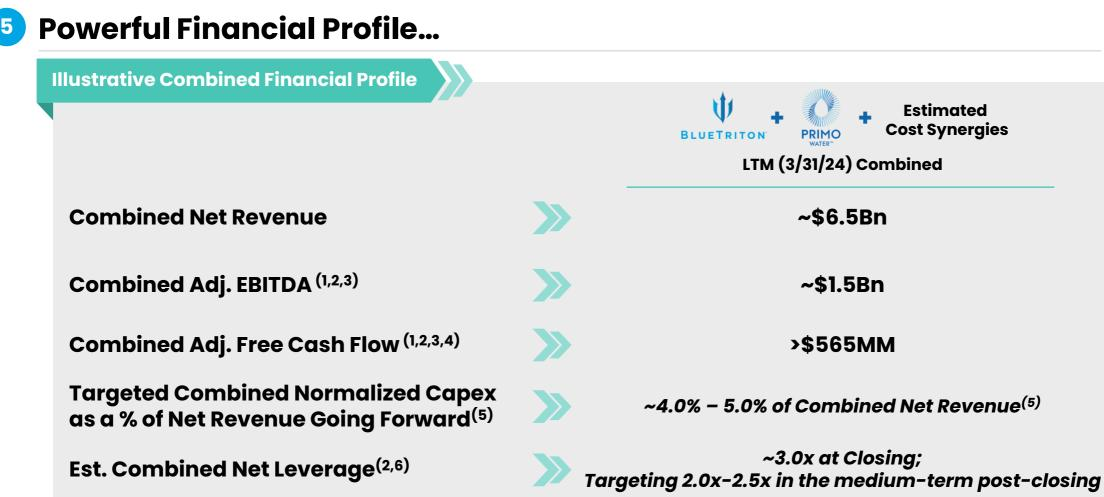
Large North America Footprint

4



PRIMO

BLUETRITON



Notes:



Combined financials are illustrative and not presented in accordance with Article 11 of Reg S-X. See slide 2 for additional information. Primo Water financials based on continuing operations

^{1.} Represents non-GAAP financial measure. See "Financial Data and Non-GAAP Measures" section on slide 2 and Exhibit A of this presentation for additional information and recordiliations

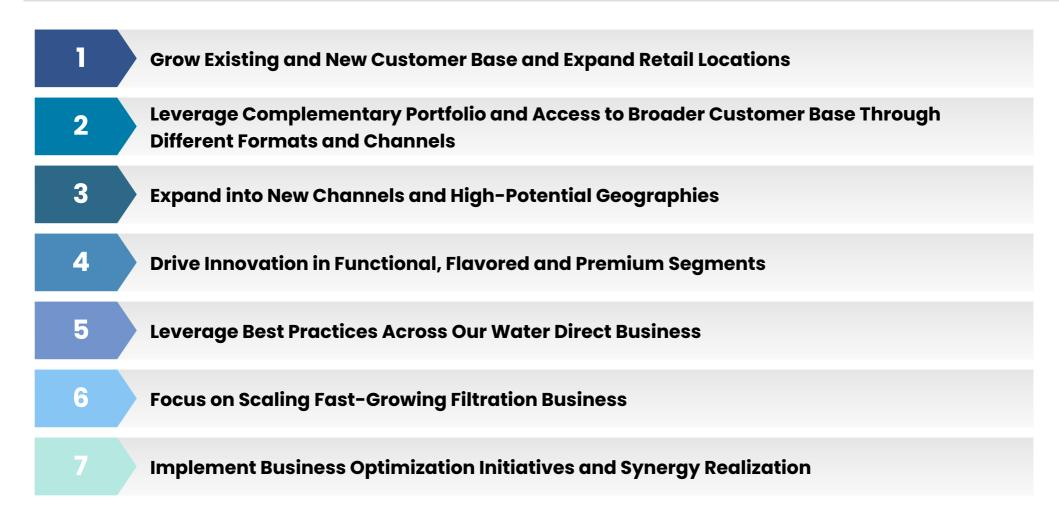
^{2.} Includes \$200MM in estimated run-rate synergies. There will be one-time costs associated in the capture of the \$200MM synergies opportunity, estimated to be approximately \$115MM. This is a management estimate. For estimated net leverage, assumes closing occurs during 1H 2025 and existing term loans and bonds remain outstanding

^{3.} Includes \$20MM run-rate benefit in business optimization savings for Primo Water in the LTM 3/31/24 period

^{4.} Adj. Free Cash Flow is defined as net cash provided by operating activities less Capex adjusted for one-off items such as acquisition and integration cash costs, cash taxes on property sales, tariff refunds, and other adjustments. This is a non-GAAP financial measure. See "Financial Data and Non-GAAP Measures" section on slide 2 of this presentation and Exhibit A for additional information and reconciliations

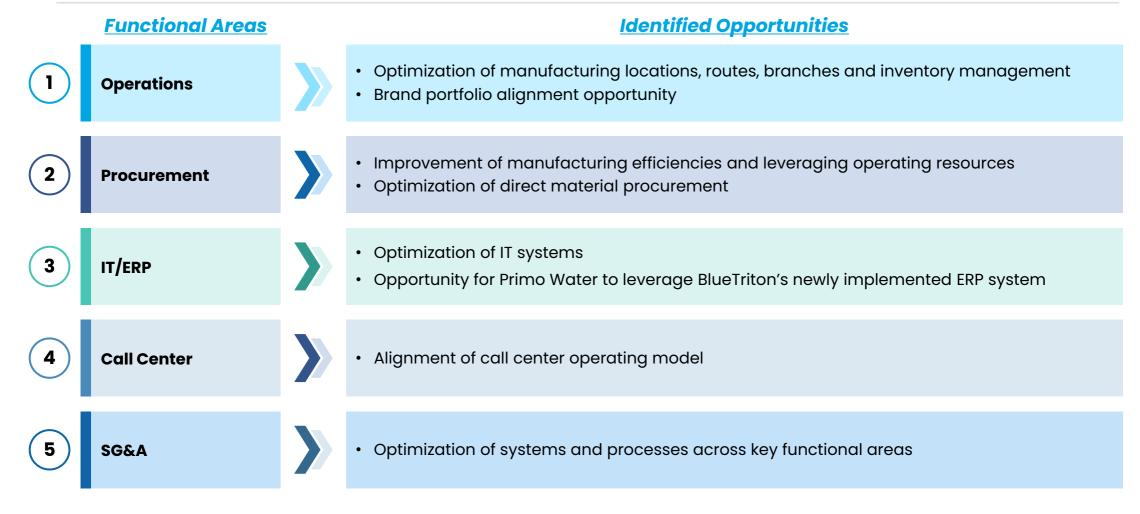
^{5.} Normalized capital expenditure target is a management estimate based on review of historical and anticipated capital expenditures, excluding Primo Water's strategic capital expenditures that are expected to be completed by the end of FY2024 and other one-time expenditures 6. Includes \$200MM in proceeds from Assets Held For Sale divestiture. This includes the sale of Aimia, which closed on June 7, 2024, and resulted in ~\$91MM in net cash proceeds

5 ...With Meaningful Growth Prospects





~\$200MM Run-Rate Cost Synergy Opportunity





Combination Highlights



Creates a Leading National Platform

Combines two complementary businesses across channels, formats, geographies and usage occasions



Large & Growing Water Category With Attractive Long-Term Consumer Trends Consumers are increasingly focused on health and wellness, widening the share of the overall beverage consumption



Portfolio of Iconic Brands Across North America Provides a relatively stable and attractive market backdrop with limited FX exposure



Shareholder Value Proposition Supported by Attractive Financial Profile Powerful combination of durable revenue growth, strong free cash flow and shareholder returns



Targeting Deleveraging

Estimated ~3.0x net leverage at closing⁽¹⁾ and targeting 2-2.5x net leverage within the medium-term post-closing



~\$200MM Estimated Run-Rate Cost Synergies Opportunity

Opportunity for attractive savings, margin enhancement, accelerated free cash flow growth and capital efficiencies



Targeted Sustainability Efforts in the Beverage Category

Shared goals in stewardship, community engagement and energy efficiency

Notes:
1. Includes \$200MM in proceeds from Assets Held For Sale divestiture. This includes the sale of Aimia, which closed on June 7, 2024, and resulted in ~\$91MM in net cash proceeds

















Exhibit A

Q1'2024 LTM Combined Net Revenue

Non-GAAP Reconciliation - Unaudited (In millions of U.S. dollars)

		Primo Wate	Corporation			Combined			
	For the fiscal year endedFor the three monthsFor the three monthsDecember 30, 20231ended April 1, 20232ended March 30, 20242		Last twelve months March 2024 (LTM Q1 2024) ³	For the year ended December 31, 2023 ⁴	For the three months ended March 31, 2023 ⁵	For the three months ended March 31, 2024 ⁵	Last twelve months March 2024 (LTM Q1 2024) ³	Last twelve months March 2024 (LTM Q1 2024)	
Revenue, net	\$ 1,771.8	\$ 412.5	\$ 452.0	\$ 1,811.3	\$ 4,698.7	\$ 1,122.1	\$ 1,135.8	\$ 4,712.4	\$ 6,523.7

Notes:

1. Primo Water Corporation 2023 Form 10-K filed February 28, 2024

STRICTLY PRIVATE AND CONFIDENTIAL

Primo Water Corporation QI 2024 Form 10-Q filed May 9, 2024
 Primo Water Corporation QI 2024 Form 10-Q filed May 9, 2024
 LTM calculated as FY 2023 less QI 2023 plus QI 2024
 Triton Water Holdings, Inc. Consolidated Financial Statements as of and for the years ended December 31, 2023 and 2022 and periods from February 3, 2021 through December 31, 2021 and January 1, 2021 through March 31, 2021
 Triton Water Holdings, Inc. Condensed Consolidated Financial Statements for the three months ended March 31, 2024 and 2023



Q1'2024 LTM Combined Adj. EBITDA

Non-GAAP Reconciliation - Unaudited

(In millions of U.S. dollars)

	Primo Water Corporation						_	Triton Water Holdings, Inc.					Combined
		fiscal year ended mber 30, 2023 ¹	For the three months ended April 1, 2023 ²	For the three months ended March 30, 2024 ²	March 2024			For the year ended December 31, 2023 ⁴	For the three months ended March 31, 2023 ⁵	For the three months ended March 31, 2024 ⁵	Last twelve months March 2024 (LTM Q1 2024) ³		ast twelve months March 2024 (LTM Q1 2024)
Net income from continuing operations	\$	63.8	\$ 3.2	\$ 18.7	7\$	79.3	\$	92.8	\$ (6.1)	\$ 33.5	\$ 132.4	\$	211.7
Interest expense, net		71.4	18.2	10.0)	63.2		288.1	72.5	79.9	295.5		358.7
Income tax expense		27.0	0.3	9.5	5	36.2		25.1	(2.8)	11.4	39.3		75.5
Depreciation and amortization		193.3	47.1	48.2	2	194.4		305.7	61.7	75.2	319.2		513.6
EBITDA	\$	355.5	\$ 68.8	\$ 86.4	L \$	373.1	\$	5 711.7	\$ 125.3	\$ 200.0	\$ 786.4	\$	1,159.5
Acquisition and integration costs		9.5	1.7	5.3	3	13.1		22.0	6.4	1.7	17.3		30.4
Share-based compensation costs		14.1	2.0	3.0)	15.1		1.3	0.3	0.3	1.3		16.4
COVID-19 costs		-	-	-		-		-	-	-	-		-
Foreign exchange and other losses (gains), net		5.7	(0.2)	(1.9))	4.0		-	-	-	-		4.0
Loss on disposal of property, plant and equipment, net		9.1	1.3	1.5	5	9.3		11.4	-	1.5	12.9		22.2
Loss on extinguishment of long-term debt		-	-	-		-		-	-	-	-		-
Gain on sale of property		(21.0)	-	(0.5	5)	(21.5)		-	-	-	-		(21.5)
Other adjustments, net		7.8	2.0	0.1	L	5.9		37.2	12.6	14.1	38.7		44.6
Adjusted EBITDA	\$	380.7	\$ 75.6	\$ 93.9	\$	399.0	\$	783.6	\$ 144.6	\$ 217.6	\$ 856.6	\$	1,255.6

Run-Rate Synergies⁶ \$ 200.0

Business Optimization⁶ \$ 20.0

Combined Adjusted EBITDA \$ 1,475.6

6,523.7 Combined Net Revenue \$ **Combined Adjusted EBITDA Margin** 23%

Notes:

1. Primo Water Corporation 2023 Form 10-K filed February 28, 2024 2. Primo Water Corporation Q1 2024 Form 10-Q filed May 9, 2024

3. LTM calculated as FY 2023 less Q1 2023 plus Q1 2024

4. Amounts used to calculate EBITDA obtained from the Triton Water Holdings, Inc. Consolidated Financial Statements as of and for the years ended December 31, 2023 and 2022 and periods from February 3, 2021 through December 31, 2021 and January 1, 2021 through March 31, 2021. Addback amounts obtained from Triton Water Holdings, Inc. company information

5. Amounts used to calculate EBITDA obtained from the Triton Water Holdings, Inc. Condensed Consolidated Financial Statements for the three months ended March 31, 2024 and 2023. Addback amounts obtained from Triton Water Holdings, Inc. company information

6. Company estimates



Q1'2024 LTM Combined Adj. Free Cash Flow

Non-GAAP Reconciliation - Unaudited

(In millions of U.S. dollars)

		Primo Water	Corporation			Combined					
	For the fiscal year ended December 30, 2023 ¹	For the three months ended April 1, 2023 ²	For the three months ended March 30, 2024 ²	Last twelve months March 2024 (LTM Q1 2024) ³	For the year ended December 31, 2023 ⁴		For the three months ended March 31, 2023 ⁵	For the three months ended March 31, 2024 ⁵	Last twelve months March 2024 (LTM Q1 2024) ³	Last twelve months March 2024 (LTM Q1 2024)	
Net cash provided by operating activities from continuing operations	\$ 289.2	\$ 30.3	\$ 63.4 \$	322.3	\$	320.9	\$ (56.4)	\$ 6.0 \$	383.3	\$ 705.6	
Less: Additions to property, plant, and equipment	(139.2)	(42.2)	(37.6)	(134.6)		(203.6)	(40.4)	(23.5)	(186.7)	(321.3)	
Less: Additions to intangible assets	(8.5)	(2.0)	(2.3)	(8.8)		(14.1)	(4.4)	(21.2)	(30.9)	(39.7)	
Free Cash Flow	\$ 141.5	\$ (13.9)	\$ 23.5 \$	178.9	\$	103.2	\$ (101.2)	\$ (38.7) \$	165.7	\$ 344.6	
Acquisition and integration cash costs	7.0	2.5	2.4	6.9		22.0	6.4	1.7	17.3	24.2	
Cash taxes paid for property sales	5.9	-	-	5.9		-	-		-	5.9	
Cash costs related to additions to property, plant and equipment for integration of acquired entities	0.3	-	0.4	0.7		-	-	-	-	0.7	
Management Fees	-	-	-	-		17.8	3.9	9.3	23.2	23.2	
Tariffs refunds related to property, plant, and equipment	3.1	0.4	2.1	4.8		-	-	-	-	4.8	
Adjusted Free Cash Flow	\$ 157.8	\$ (11.0)	\$ 28.4 \$	197.2	\$	143.0	\$ (90.9)	\$ (27.7) \$	206.2	\$ 403.4	

148.8 Run-Rate Synergies⁶ \$ Business Optimization⁶ \$ 14.9

Adjusted Free Cash Flow \$ 567.1

Notes:

1. Primo Water Corporation Form 8-K filed February 22, 2024 2. Primo Water Corporation Form 8-K filed May 9, 2024

3. LTM calculated as FY 2023 less Q1 2023 plus Q1 2024

4. Amounts used to calculate Free Cash Flow obtained from the Triton Water Holdings, Inc. Consolidated Financial Statements as of and for the years ended December 31, 2023 and 2022 and periods from February 3, 2021 through December 31, 2021 and January 1, 2021 through March 31, 2021. Addback amounts obtained from Triton Water Holdings, Inc. company information

5. Amounts used to calculate Free Cash Flow obtained from the Triton Water Holdings, Inc. Condensed Consolidated Financial Statements for the three months ended March 31, 2024 and 2023. Addback amounts obtained from Triton Water Holdings, Inc. company information

6. Company estimates. Tax-effected at 25.6%

